

Grinding machines for Crankshafts | Balance shafts | Camshafts



Crankshaft

Grinding

Grinding

Grinding

Flat surfaces


Polygones

Double-spindle angular infeed grinder - Double Jet CBN



- Flange and journal
- Flange, journal and encoder wheel seat
- Flange, journal and bore
- Flange, journal and balance shaft seat
- Grinding with CBN wheels in a single clamping set-up
- Grinding wheel max. Ø 600mm
- 1,200 parts/day in 3-shift operation

Double spindle orbital grinder - Double Jet Orbital



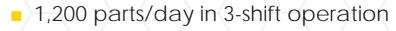
- Rough and finish grinding of main and pin bearings
- Grinding with CBN wheels in a single clamping set-up
- Grinding wheel max. Ø 600mm
- 500 parts/day in 3-shift operation

Single-spindle straight or angular infeed grinder - Single Jet Profile CBN

Flanges, journal and encoder wheel seat, balance shaft seats, and encoder wheel seats of crankshafts











Double-spindle straight infeed grinder - Double Jet C/2

- Flange and journal
- Flange, journal and encoder wheel seat
- Flange and journal and balance shaft seat
- Grinding with corundum wheels in a single clamping set-up
- Grinding wheel max. Ø 900mm
- 1,000 parts/day in 3-shift operation



Single-spindle multi-wheel grinder - Multi-Wheel C

- Flange-mounted wheel sets
- All main bearings on crankshaft and camshaft
- Grinding with corundum wheels in a single clamping set-up
- Grinding wheel max. Ø 750mm
- Grinding wheel width max. 500mm
- 1,200 parts/day in 3-shift operation





Balance shaft

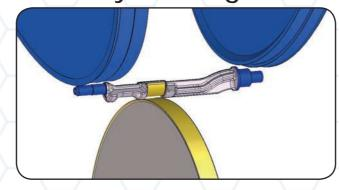
Grinding diameters, flat surfaces & grooves

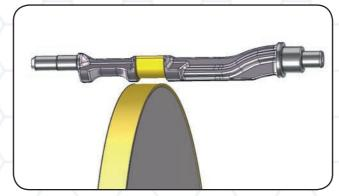
Double-spindle external cylindrical grinder for shaft production

Double Cycle Complete C/CBN

Complete machining of the shaft in a single clamping setup. Double-spindle external cylindrical grinder with 2 work stations (2 slides on the Z-axis) for the grinding of diameters, plane surfaces and grooves in a single operation with 0 non-productive times.

- Cycle time 43" = 0.72 min. = 1,600 parts/day with 80% capacity utilisation
- Non-productive times: 0 sec
- Axes with linear drive
- Machine designed for emulsion or oil
- Corundum or vitrified CBN grinding wheel: for grinding diameters
- Electroplated CBN grinding wheel: for grinding grooves and plane surfaces
- 1 work station, 2x Loading / unloading stations, identical operations
- Simultaneous loading & grinding





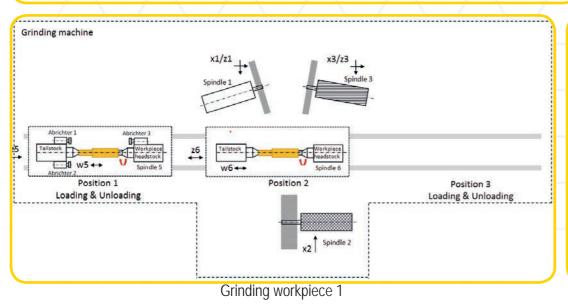


Grinding machine

Double Cycle Jet CBN

Complete machining of the shaft on 1 machine at 2 separate working stations. 2 slides on the Z-axis and 4 grinding wheels for simultaneous grinding of diameters, flat surfaces & grooves in 1 machine in 2 steps with 0 non-productive times.

- Cycle time 52" = 0.87 min. = 1,318 parts/day with 80% capacity utilisation
- Non-productive times: 0 sec
- Axes with linear drives
- Machine designed for emulsion or oil
- Corundum wheel: for grinding diameters
- Electroplated CBN wheel: for grinding grooves and plane surfaces
- 2 different work stations
- Advancing by loader



Spindle 3

Spindle 3

Spindle 3

Abrichter 1

Fosition 1

Loading & Unloading

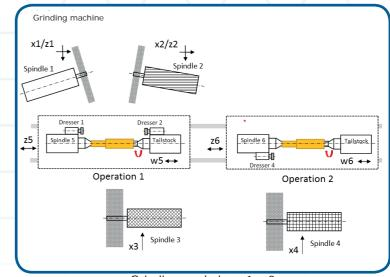
Spindle 2

Spindle 2

Spindle 2

Spindle 2

Spindle 2



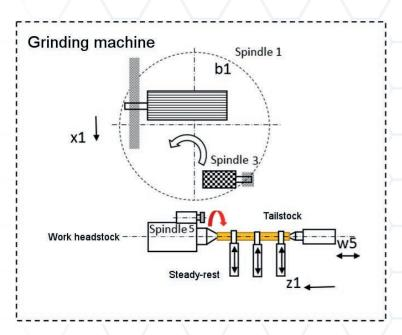
Grinding workpiece 2

Grinding workpiece 1 + 2



Camshaft






Machining:


- One spindle with X-axis
- Table used as Z-axis
- Grinding of cams and bearing seats is possible



Grinding - bearing seat




Grinding - cam shape



GST Machine features

- Complete machining in a single clamping set-up
- Full CNC control of all axes
- Automatic process measurement incl. roundness compensation
- Solid GST grinding spindles with roller bearings
- Linear drive technology of the highest precision
- Workpiece spindle or center drive for workpiece driving with speed control
- Compound-slide configuration (depending on requirements)
- Feed slides with recirculating roller guides or hydrostatic guideways
- Self-centering steady rests
- Additional compound slide with internal grinding spindle for simultaneous grinding of the needle bearing bore (optional)
- Coolant: emulsion or oil
- High energy efficiency due to compact design
- Short set-up times due to wheel changing devices, automatic set-up and automatic adjustment of table assemblies
- Stand-alone solution with GST loader and workpiece magazine, or integration into an interlinked system







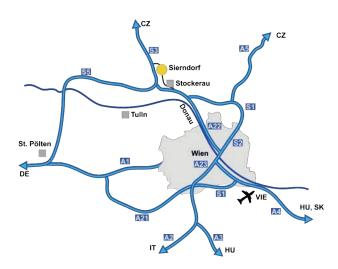




GSTGRINDER GmbH

Industriepark 6 | 2011 Sierndorf | Austria Phone: +43 (0)2267 / 3250-0 | Fax: +43 (0)2267 / 3250-99 | Mail: office@gst.at





GST Grinder GmbH. All rights reserved. office@gst.at UID-Nr.: ATU74383213 - FN.Nr.: 512421 k - Landesgericht Korneuburg - ČEOs: Günter Hacker, Franz Hein